

## **Server Cabinets**



#### Description

Vericom Server Cabinets are designed and built to U.S. industry standards and provide a customizable solution for data center build-outs, network rooms, or IT closets. The feature-rich, robust design can be shipped flat packed or as a custom-configured solution that is fully assembled with Vericom accessories pre-installed.

Available as an open frame or complete enclosure in eleven size combinations, two colors (classic black and frosty white), and 6 available door options, Vericom cabinets offer a variety of options and features to meet your specific needs.

## Benefits

#### **Security & Protection**

- Locking doors and side panels prevent unauthorized access to equipment
- Two pairs of adjustable 19" EIA rails provide a stable mounting structure

#### Flexibility

- Vertical lacing channel pre-installed on to rear corners for easy cable management
- Rail depth is infinitely adjustable to accommodate various equipment depths
- · Removable and lockable half-height side panels
- Doors hinge on either side and swing open 180-degrees to provide superior access for installation and maintenance of equipment

#### Multi-Use

- Available in eleven size combinations to fit in a variety of environments
- Adaptable for use in data center build outs, computer rooms and data closets

#### **Key Features**

- Pre-installed recessed casters combine convenient mobility with minimal added height to provide additional stability
- Brush cable entry slots at front and back of top panel and sliding panels on bottom
- 3,000 lb. static load capacity
- Colors: Classic Black or Frosty White
- Ships fully assembled and can be configured with accessories to match your individual specifications

TECHNICAL SHEETS ARE SUBJECT TO CHANGE WITHOUT NOTICE.

REV.20250115.7



#### **Server Cabinets**



Removable and lockable half-height side panels



Vertical lacing channels pre-installed in rear corners for easy cable management




Square cage holes in standard EIA-310-D hole spacing and RU markings





Cable access with air containment on top and bottom of cabinets





# Standard configuration offers split mesh rear doors

TECHNICAL SHEETS ARE SUBJECT TO CHANGE WITHOUT NOTICE.

REV.20250115.7

#### **Product Specifications**

Product Type: Server Cabinet

Frame Material: Heavy Gauge Cold Rolled Steel

Finish: Black Or White Powder Coat

Dimensions (HxWxD): Varies By Size

Rack Unit Quantity: 24U\*, 42U,45U, 48U or 52U

Standard Configuration Front Door: Removable, Reversible & Lockable Mesh, Opens Full 180°, 2 Point Latch, Quick Release Hinges

Standard Configuration Rear Doors: Removable, & Lockable Split Mesh, Opens Full 180°, 2 Point Latch, Quick Release Hinges

Side Panels: (2 Per Side) Half Height, Removable & Lockable

**Top Panel:** 10.5" x 13.5" Removable Vented Panel For Optional Fans, (2) 3.5" x 18" Brush Cable Managers

**Bottom Panel:** (2) 4" x 15" Sliding / Removable Panels, (2) 10" x 15" Sliding / Removable Panels

**Equipment Support:** Two Pairs Of 14 Gauge Mounting Rails, 1.75" RU Spacing, Marked & Numbered On Rails; 19" W, EIA-310-D Universal Vertical Hole Spacing

Grounding: 14 AWG Ground Wire Connects Doors & Side Panels To Cabinet Frame

Static Loading Capacity: 3,000 lbs.

**Included Accessories:** (4) Adjustable Leveling Feet, (4) Casters, (8) Grounding Kits, (2) Lacing Channels, (2) Keys

Compliance & Standards: RoHS, UL Listed 2416, NWIN, ANSI/EIA RS-310D, IEC60297-2, DIN41194; Part 1, DIN41494; Part 7

© 2025 Vericom Global Solutions info@vericomsolutions.com • vericomsolutions.com

Quick release lift off hinges

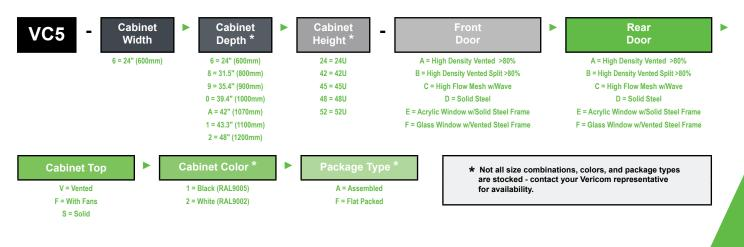


### **Server Cabinets**

## **Cabinet Door Options**

Full Panel Mesh	Split Mesh	High Flow	Solid Door	Acrylic Window	Glass Window
(Standard Front)	(Standard Rear)	Mesh		Solid Frame	Vented Frame

#### **Part Number Generator**



#### Part Number Example



SKU# VC5-6842-ABS1F = 24" Width Cabinet, 31.5" Depth, 42U Height, High Density Vented >80% Front Door, High Density Vented Split >80% Rear Door, Solid Cabinet Top, Color: Black, Flat Packed.

TECHNICAL SHEETS ARE SUBJECT TO CHANGE WITHOUT NOTICE.

REV.20250115.7

# RACK & CABINET SYSTEMS





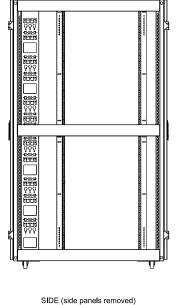





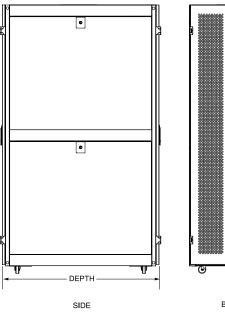



**Server Cabinets** 

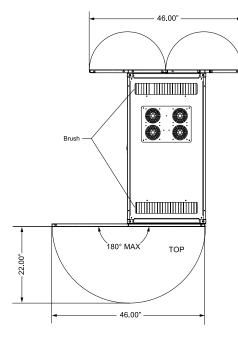
## **Technical Drawing**











TECHNICAL SHEETS ARE SUBJECT TO CHANGE WITHOUT NOTICE.

# **Cabinet Heights**

Rack Units	Cabinet	With Caster
24U	47.25"	48.75"
42U	78.75"	80.25"
45U	84.00"	85.50"
48U	89.25"	90.75"
52U	96.25"	97.75"

## **Cabinet Depths**

	31.5"	42"	48"
Maximum Rail Depth	24.8"	35.4"	40.6"
Maximum Usable Depth	27.0"	37.6"	42.8"

REV.20250115.7